#### **DJO GLOBAL:**

#### AUSTRALIA:

DJO Australia PO Box 2057 Normanhurst NSW 2076 AUSTRALIA Tel: +1300 66 77 30 Fax: +1300 66 77 40 Email: service@djortho.com.au

### DENMARK, FINLAND

DJO Nordic AB Murmansgatan 126 21225 Malmö SWEDEN Tel Sweden: 040 39 40 00 Tel Norway: 8006 1052 Tel Finland: 0800 114 582 Tel Denmark: +46 40 39 40 00 Email: info.nordic@DJOglobal.com

#### ITALY:

DJO Italia Srl Via Leonardo Da Vinci 97 Trezzano Sul Naviglio 20090 Milano ITALY Tel: +39 02 484 63386 Fax: +39 02 484 09217 Email: it.info@DJOglobal.com

#### UK & IRELAND:

DJO UK Ltd la Guildford Business Park Guildford Surrey GU2 8XG ENGLAND Tel: +44 (0)1483 459 659 Fax: +44 (0)1483 459 470 Email: ukorders@DJOglobal.com

#### **BENELUX:**

DJO Benelux Welvaartstraat 8 2200 Herentals BELGIUM Tel Belgium: 0800 18 246 Tel Netherlands: 0800 0229442 Tel Luxemburg: 8002 27 42 Email: benelux.orders@DJOglobal.com

#### FRANCE:

DJO France S.A.S. Centre Européen de Fret 64990 Mouguerre FRANCE Tel: +33 (0)5 59 52 86 90 Fax: +33 (0)5 59 52 86 91 Email: sce.cial@DJOglobal.com

#### SPAIN:

DJO Ibérica Carretera de Cornellá 144, 1º 4ª Esplugues de Llobregat 08950 Barcelona SPAIN Tel: +34 943 638 167 Fax: +34 943 638 174 Email: svc.cial@DJOglobal.com

#### UNITED STATES:

DJO Global, Inc 1430 Decision Street Vista CA 92081-8553 U.S.A. Tel: 1 800 336 6569 Fax: 1 800 936 6569

#### CANADA:

DJO Canada 6485 Kennedy Road Mississauga Ontario LST 2W4 CANADA Tel: +1 1866 866 5031 Fax: +1 1866 866 5032 Email: canada.orders@DJOglobal.com

#### GERMANY:

ORMED-DJO Germany GmbH Merzhauser Str. 112 D-79100 Freiburg GERMANY Tel: +49 761 4566 251 Fax: +49 761 4566 55251 Email: info@ormed.de

#### SWITZERLAND:

Compex Médical SA Ch. du Dévent ZI Larges Pièces A 1024 Ecublens SWITZERLAND Tel: +41 (0) 21 695 2360 Fax: +41 (0) 21 695 2361 Email: info@compex ch

#### DJO GLOBAL, EXPORT CENTERS:

#### ASIA-PACIFIC:

DJO Asia-Pacific Limited Unit 1905, 19/F, Tower II Grand Central Plaza 138 Shatin Rural Committee Road Shatin HONG KONG Tel: +852 3105 2237 Fax: +852 3105 1444 Email: info.asia@DJOglobal.com

#### EUROPE, MIDDLE EAST & AFRICA

DJO Benelux Welvaartstraat 8 2200 Herentals BELGIUM Tel: +32 (0) 14248350 Fax: +32 (0) 14248358 Email: info.emea@DJOglobal.com

#### LATIN AMERICA:

DJO Global, Inc 1430 Decision Street Vista CA 92081-8553 U.S.A. Tel: 1 800 336 6569 Fax: 1 800 936 6569 Email: info.latam@DJOglobal.com





# Treatment Tables 2012



www.medicaltronik.ca

# **INTRODUCTION**

# Chattanooga

Chattanooga is the world's largest manufacturer of rehabilitation equipment for treating musculoskeletal, neurological and soft tissue disorders. For over six decades, Chattanooga has set a benchmark for leadership, reliability and excellence. Our products contribute to better treatment outcomes in hospitals, clinics and home settings worldwide. We lead the physiotherapy industry by example and, through continuous innovation, provide real world solutions for clinicians and their patients.

As the world's leading brand in rehabilitation, Chattanooga is sold in over 80 countries worldwide. Chattanooga is directly represented in our key markets but also has long lasting relationships with dedicated distributors in the USA, Canada, Latin America, EMEA and Asia Pacific. Our Chattanooga distributors and customers are supported for order placement, training, product delivery and after sales service by a dedicated team of highly skilled DJO employees based all over the world.

Chattanooga is a brand of DJO Global Inc. DJO Global provides solutions for musculoskeletal health, vascular health and pain management. Our products help prevent injuries or rehabilitate after surgery, injury or from degenerative disease, enabling patients to regain or maintain their natural motion. Visit www.DJOglobal.eu



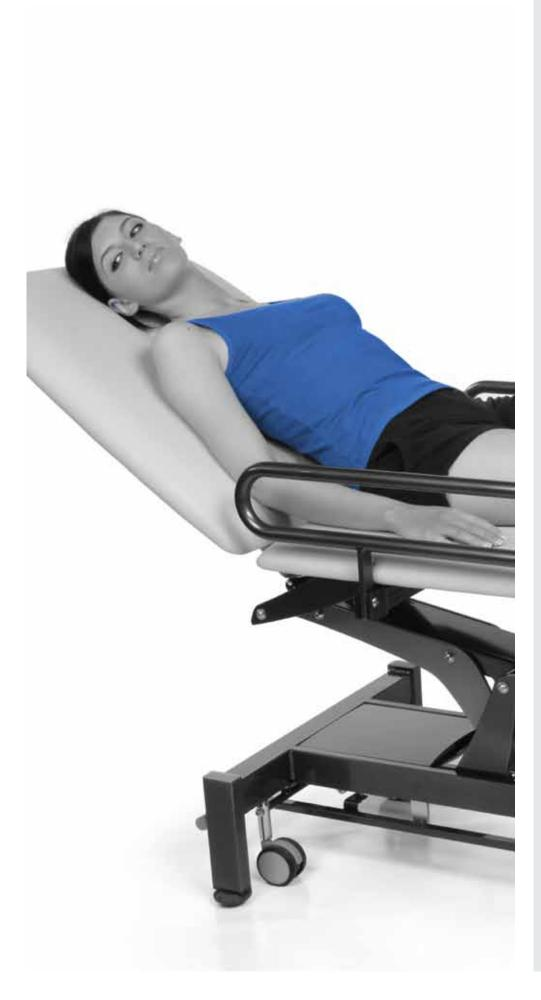
# **TREATMENT TABLES**

The foundation for any musculoskeletal assessment and treatment is the treatment table. It is also one of the most significant and long standing investments the practitioner will make. The treatment table is one of the foundations of the clinic's style and helps define the atmosphere of the practice. With more than 60 years experience in the rehabilitation arena. Chattanooga remains the practitioner's partner in design and equipment. Chattanooga is products and price options. From multi-section tables, Bobath treatment tables, of the data solutions. Chattanooga offers the practitioner real tables solutions. Chattanooga offers the practitioner real tables solutions.

# 🔵 chattanooga

# 

Introduction	1
Montane Tables	3
Montane Andes - 7 Section Table	4
Montane Alps - 5 Section Table	5
Montane Atlas - 3 Section Table	6
Montane Tatras - 2 Section Table	7
Montane Dolomites - 2 Section	8
Examination Table	Ŭ
Montane Taurus Bobath Table	9
Montane Columbia Fixed Table	10
Accessories	10
Region Treatment Tables	11
Region 7	12
Region 3	13
Region 2	14



### **MONTANE TABLES**





The Montane line is a strong, sturdy, reliable and high quality table that will support your patients and practice for years. With an extensive line of tables available in a range of color options, Chattanooga once again offers the practitioner a broad range of real table solutions.

#### **Robust Mechanical Integrity**

- Steel frame provides stability during treatment and also during patient transition to and from the table
- Boomerang mechanism provides a smooth vertical lift
- · Gas springs assist table adjustment and prevent sudden movements

#### **Quality Design**

- Traditional table designed for stability and patient comfort
- A powerful motor provides fast height adjustment
- Easy access foot switch is accessible from any position around the table, making height adjustment easy and convenient
- One movement engages the wheels to move the table or to stabilize it for treatment

#### Upholstery

Available in 9 fashion colors to complement a variety of settings from contemporary designer trends to classic clinical settings

#### **Easy Table Movement**

All Montane tables except the Taurus Bobath (casters only) and the Fixed Table are available with a choice of 4 casters or 2 wheel versions for easy table movement around the clinic. On the optional 4 caster version, one movement engages the wheels to move the table or to stabilize it for treatment





4

# **MONTANE ANDES**

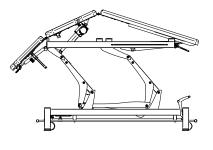


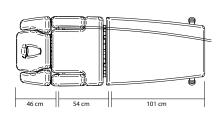
#### FEATURES

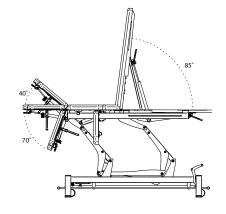
- 7 section treatment table includes fold down segments in head and chest section
- Electric high/low height adjustment from 49 to 101 cm for easy and safe patient transfer and adjustment to the ideal working height for treatment
- Easy access foot switch, accessible from any position around the table 360°, for simple height adjustment
- Features smooth vertical lift with a capacity up to 150 kg
- Available in 4 casters or 2 wheel versions
- Motorized adjustable middle section with postural drainage model (optional equipment)
- Adjustable head support positive/negative inclinations
- Face hole on head section with removable cushion
- Side brackets for stabilizing belts are standard equipment



#### **TABLE ARTICULATIONS**







#### **ORDERING INFORMATION**

🔵 chattanooga

Part Number	Description
Montane Andes	
3570	Andes 7 Section 120 V – 2 Wheels / 2 Legs
3571	Andes 7 Section 120 V – 4 Wheels
3572	Andes 7 Section 120 V with Postural Drainage — 2 Wheels / 2 Legs
3573	Andes 7 Section 120 V with Postural Drainage – 4 Wheels
3575	Andes 7 Section 230 V – 2 Wheels / 2 Legs
3576	Andes 7 Section 230 V – 4 Wheels
3577	Andes 7 Section 230 V with Postural Drainage — 2 Wheels / 2 Legs
3578	Andes 7 Section 230 V with Postural Drainage – 4 Wheels

#### **TECHNICAL SPECIFICATIONS**

Mains Power:	230 V / 50 Hz, 120 V / 60 Hz
Standby Consumption:	3.5 W
Input:	230 V / 1.0 A / 50 Hz, 120 V / 1.9 A / 60 Hz
Weight:	110 kg (242 lbs) plus 30 kg pallet when shipping
Dimensions*:	201 x 69 x 49 – 101 cm
Shipping Dimensions*:	219 x 84 x 75 cm
Lifting Capacity:	150 kg (300 lbs)
Electrical Safety Class:	Class II, Type B
Safety Tests:	Meets Directive 93 / 42 / EEC, Certified to CAN/CSA Standard C22.2 No. 601.1-M90x/A2

\* Dimensions are listed as L x W x H

#### UPHOLSTERY COLOR OPTIONS

Ecru-Crème	Beige	Blue
(x = 00)	(x = 01)	(x = 02)
Navy Blue	Terra Cotta	Chocolate
(x = 03)	(x = 04)	(x = 05)
Gray	Graphite Gray	Black
(x = 06)	(x = 07)	(x = 08)

NOTICE: Color charts are produced within the limitations of lithographic color printing and are intended as a general guide only.

For ordering purposes, please use model number, hyphen, upholstery color number as indicated in the chart above. Example: Montane Andes 7 Postural Drainage in Chocolate -3578-05

Part Number	Description
Montane Alps	
3550	Alps 5 Section 120 V – 2 Wheels / 2 Legs
3551	Alps 5 Section 120 V – 4 Wheels
3552	Alps 5 Section 120 V with Postural Drainage – 2 Wheels / 2 Legs
3553	Alps 5 Section 120 V with Postural Drainage – 4 Wheels
3555	Alps 5 Section 230 V – 2 Wheels / 2 Legs
3556	Alps 5 Section 230 V – 4 Wheels
3557	Alps 5 Section 230 V with Postural Drainage – 2 Wheels / 2 Legs
3558	Alps 5 Section 230 V with Postural Drainage — 4 Wheels

#### **TECHNICAL SPECIFICATIONS**

Mains Power:	230 V / 50 Hz, 120 V / 60 Hz
Standby Consumption:	3.5 W
Input:	230 V / 1.0 A / 50 Hz, 120 V / 1.9 A / 60 Hz
Weight:	110 kg (242 lbs) plus 30 kg pallet when shipping
Dimensions*:	201 x 69 x 49 – 101 cm
Shipping Dimensions*:	219 x 84 x 75 cm
Lifting Capacity:	150 kg (300 lbs)
Electrical Safety Class:	Class II, Type B
Safety Tests:	Meets Directive 93 / 42 / EEC, Certified to CAN/CSA Standard C22.2 No. 601.1-M90x/A2

\* Dimensions are listed as L x W x H

#### **UPHOLSTERY COLOR OPTIONS**

Ecru-Crème	Beige	Blue
(x = 00)	(x = 01)	(x = 02)
Navy Blue	Terra Cotta	Chocolate
(x = 03)	(x = 04)	(x = 05)
Gray	Graphite Gray	Black
(x = 06)	(x = 07)	(x = 08)

NOTICE: Color charts are produced within the limitations of lithographic color printing and are intended as a general guide only.

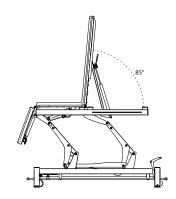
For ordering purposes, please use model number, hyphen, upholstery color number as indicated in the chart above. Example: Montane Andes 7 Postural Drainage in Chocolate -3578-05

# **MONTANE ALPS - 5 SECTION TABLE**

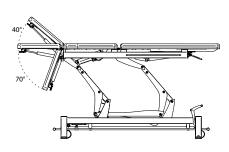


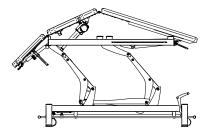
#### **FEATURES**

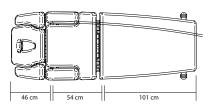
- 5 section treatment table includes fold down segments in head section
- Electric high/low height adjustment from 49 to 101 cm for easy and safe patient transfer and adjustment to the ideal working height for treatment
- Easy access foot switch, accessible from any position around the table 360°, for simple height adjustment
- Features smooth vertical lift with a capacity up to 150 kg
- Available in 4 casters or 2 wheel versions
- Motorized adjustable middle section with postural drainage model (optional equipment)
- Adjustable head support positive/negative inclinations
- Face hole on head section with removable cushion
- Side brackets for stabilizing belts are standard equipment
- Gas springs assist in the adjustment of head and foot
   sections



#### **TABLE ARTICULATIONS**









# **MONTANE ATLAS - 3 SECTION TABLE**

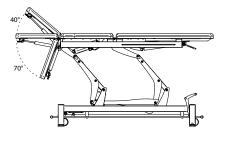


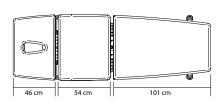
#### FEATURES

- 3 section treatment table
- Electric high/low height adjustment from 49 to 101 cm for easy and safe patient transfer and adjustment to the ideal working height for treatment
- Easy access foot switch, accessible from any position around the table 360°, for simple height adjustment
- Features smooth vertical lift with a capacity up to 150 kg
- Available in 4 casters or 2 wheel versions
- Motorized adjustable middle section with postural drainage model (optional equipment)
- Adjustable head support positive/negative inclinations
- Face hole on head section with removable cushion
- Side brackets for stabilizing belts are standard equipment
  Gas Springs assist in the adjustment of head and foot
- sections



#### TABLE ARTICULATIONS





www.DJOglobal.eu

6

#### **ORDERING INFORMATION**

🔵 chattanooga

Part Number	Description
Montane Atlas	
3530	Atlas 3 Section 120 V – 2 Wheels / 2 Legs
3531	Atlas 3 Section 120 V – 4 Wheels
3532	Atlas 3 Section 120 V with Postural Drainage – 2 Wheels / 2 Legs
3533	Atlas 3 Section 120 V with Postural Drainage – 4 Wheels
3535	Atlas 3 Section 230 V – 2 Wheels / 2 Legs
3536	Atlas 3 Section 230 V – 4 Wheels
3537	Atlas 3 Section 230 V with Postural Drainage – 2 Wheels / 2 Legs
3538	Atlas 3 Section 230 V with Postural Drainage — 4 Wheels

#### **TECHNICAL SPECIFICATIONS**

Mains Power:	230 V / 50 Hz, 120 V / 60 Hz
Standby Consumption:	3.5 W
Input:	230 V / 1.0 A / 50 Hz, 120 V / 1.9 A / 60 Hz
Weight:	110 kg (242 lbs) plus 30 kg pallet when shipping
Dimensions*:	201 x 69 x 49 – 101 cm
Shipping Dimensions*:	219 x 84 x 75 cm
Lifting Capacity:	150 kg (300 lbs)
Electrical Safety Class:	Class II, Type B
Safety Tests:	Meets Directive 93 / 42 / EEC, Certified to CAN/CSA Standard C22.2 No. 601.1-M90x/A2

\* Dimensions are listed as L x W x H

#### UPHOLSTERY COLOR OPTIONS

Ecru-Crème	Beige	Blue
(x = 00)	(x = 01)	(x = 02)
Navy Blue	Terra Cotta	Chocolate
(x = 03)	(x = 04)	(x = 05)
Gray	Graphite Gray	Black
(x = 06)	(x = 07)	(x = 08)

NOTICE: Color charts are produced within the limitations of lithographic color printing and are intended as a general guide only.

For ordering purposes, please use model number, hyphen, upholstery color number as indicated in the chart above. Example: Montane Andes 7 Postural Drainage in Chocolate -3578-05

Part Number	Description
Montane Tatras	
3520	Tatras 2 Section 120 V – 2 Wheels / 2 Legs
3521	Tatras 2 Section 120 V – 4 Wheels
3522	Tatras 2 Section 230 V – 2 Wheels / 2 Legs
3523	Tatras 2 Section 230 V – 4 Wheels

#### **TECHNICAL SPECIFICATIONS**

Mains Power:	230 V / 50 Hz, 120 V / 60 Hz
Standby Consumption:	3.5 W
Input:	230 V / 1.0 A / 50 Hz, 120 V / 1.9 A / 60 Hz
Weight:	110 kg (242 lbs) plus 30 kg pallet when shipping
Dimensions*:	201 x 69 x 49 – 101 cm
Shipping Dimensions*:	219 x 84 x 75 cm
Lifting Capacity:	150 kg (300 lbs)
Electrical Safety Class:	Class II, Type B
Safety Tests:	Meets Directive 93 / 42 / EEC, Certified to CAN/CSA Standard C22.2 No. 601.1-M90x/A2

\* Dimensions are listed as L x W x H

#### **UPHOLSTERY COLOR OPTIONS**

Ecru-Crème	Beige	Blue
(x = 00)	(x = 01)	(x = 02)
Navy Blue	Terra Cotta	Chocolate
(x = 03)	(x = 04)	(x = 05)
Gray	Graphite Gray	Black
(x = 06)	(x = 07)	(x = 08)

NOTICE: Color charts are produced within the limitations of lithographic color printing and are intended as a general guide only.

For ordering purposes, please use model number, hyphen, upholstery color number as indicated in the chart above. Example: Montane Andes 7 Postural Drainage in Chocolate -3578-05

## **MONTANE TATRAS - 2 SECTION TABLE**

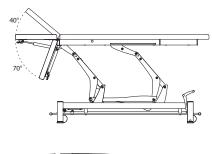
Chattanooga



#### **FEATURES**

- 2 section treatment table
- Electric high/low height adjustment from 49 to 101 cm for easy and safe patient transfer and adjustment to the ideal working height for treatment
- Easy access foot switch, accessible from any position around the table 360°, for simple height adjustment
- Features smooth vertical lift with a capacity up to
   150 kg
- Available in 4 casters or 2 wheel versions
- Adjustable head support positive/negative inclinations
- Face hole on head section with removable cushion
- Side brackets for stabilizing belts are standard
   equipment

#### **TABLE ARTICULATIONS**







8

# MONTANE DOLOMITES - 2 SECTION EXAMINATION TABLE



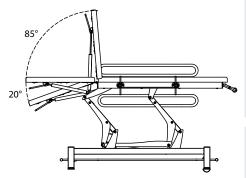


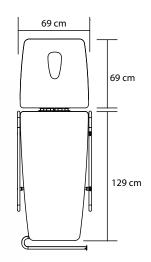
#### FEATURES

- 2 section treatment table
- Includes side rails for patient safety
- Electric high/low height adjustment from 49 to 101 cm for easy and safe patient transfer and adjustment to the ideal working height for treatment
- Easy access foot switch, accessible from any position around the table 360°, for simple height adjustment
- Features smooth vertical lift with a capacity up to
   150 kg
- Includes simple to use paper roll holder
- Available in 4 casters or 2 wheel versions
- Adjustable head support positive/negative inclinations
- Face hole on head section with removable cushion
- Side brackets for stabilizing belts are standard equipment
- Gas springs assist in the adjustment of head section



#### TABLE ARTICULATIONS





#### **ORDERING INFORMATION**

Part Number	Description
Montane Dolomites	
3590	Dolomites 2 Section 120 V Examination Table with Side Railings and Paper Roll Holder – 2 Wheels / 2 Legs
3591	Dolomites 2 Section 120 V Examination Table with Side Railings and Paper Roll Holder – 4 Wheels
3592	Dolomites 2 Section 230 V Examination Table with Side Railings and Paper Roll Holder – 2 Wheels / 2 Legs
3593	Dolomites 2 Section 230 V Examination Table with Side Railings and Paper Roll Holder — 4 Wheels

#### **TECHNICAL SPECIFICATIONS**

Mains Power:	230 V / 50 Hz, 120 V / 60 Hz	
Standby Consumption:	3.5 W	
Input:	230 V / 1.0 A / 50 Hz, 120 V / 1.9 A / 60 Hz	
Weight:	110 kg (242 lbs) plus 30 kg pallet when shipping	
Dimensions*:	201 x 69 x 49 – 101 cm	
Shipping Dimensions*:	219 x 84 x 75 cm	
Lifting Capacity:	150 kg (300 lbs)	
Electrical Safety Class:	Class II, Type B	
Safety Tests:	Meets Directive 93 / 42 / EEC, Certified to CAN/CSA Standard C22.2 No. 601.1-M90x/A2	

\* Dimensions are listed as L x W x H

#### UPHOLSTERY COLOR OPTIONS

Ecru-Crème	Beige	Blue
(x = 00)	(x = 01)	(x = 02)
Navy Blue	Terra Cotta	Chocolate
(x = 03)	(x = 04)	(x = 05)
Gray	Graphite Gray	Black
(x = 06)	(x = 07)	(x = 08)

NOTICE: Color charts are produced within the limitations of lithographic color printing and are intended as a general guide only.

For ordering purposes, please use model number, hyphen, upholstery color number as indicated in the chart above. Example: Montane Andes 7 Postural Drainage in Chocolate -3578-05

Part Number	Description	
Montane Bobath		
3580	Taurus Bobath 120 V - 1 Section - 4 Wheels	
3581	Taurus Bobath 120 V - 2 Section - 4 Wheels	
3582	Taurus Bobath 230 V — 1 Section — 4 Wheels	
3583	Taurus Bobath 230 V — 2 Section — 4 Wheels	

#### **TECHNICAL SPECIFICATIONS**

Mains Power:	230 V / 50 Hz, 120 V / 60 Hz
Standby Consumption:	3.5 W
Input:	230 V / 1.0 A / 50 Hz, 120 V / 1.9 A / 60 Hz
Neight:	145 kg (310lbs) plus 50 kg (110 lbs) pallet for shipping
Dimensions*:	201 x 69 x 49 – 101 cm
Shipping Dimensions*:	219 x 134 x 75 cm
.ifting Capacity:	150 kg (300 lbs)
Electrical Safety Class:	Class II, Type B
Safety Tests:	Meets Directive 93 / 42 / EEC, Certified to CAN/CSA Standard
	C22.2 No. 601.1-M90x/A2

#### **UPHOLSTERY COLOR OPTIONS**

Ecru-Crème	Beige	Blue
(x = 00)	(x = 01)	(x = 02)
Navy Blue	Terra Cotta	Chocolate
(x = 03)	(x = 04)	(x = 05)
Gray	Graphite Gray	Black
(x = 06)	(x = 07)	(x = 08)

NOTICE: Color charts are produced within the limitations of lithographic color printing and are intended as a general guide only.

For ordering purposes, please use model number, hyphen, upholstery color number as indicated in the chart above. Example: Montane Andes 7 Postural Drainage in Chocolate -3578-05

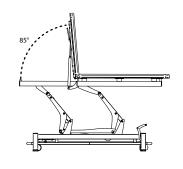
# **MONTANE TAURUS BOBATH TABLES**

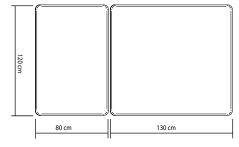
Chattanooga

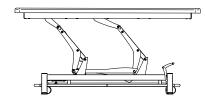


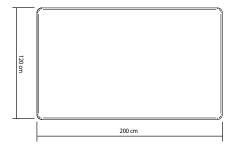
#### FEATURES

- 1 and 2 section Bobath treatment table
- Extra wide patient surface and undercarriage
- Electric high/low height adjustment from 49 to 101 cm for easy and safe patient transfer and adjustment to the ideal working height for treatment
- Easy access foot switch, accessible from any position around the table 360°, for simple height adjustment
- Features smooth vertical lift with a capacity up to 150 kg
- Available in 4 casters or 2 wheel versions
- 2 section head support adjusts to 85° positive inclination for treatment
- Gas springs assist in the adjustment of head section









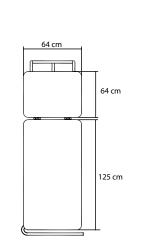
# MONTANE COLOMBIA FIXED TABLES

45

#### FEATURES

- 2 section fixed table for examination and treatment
- ${\,\cdot\,}$  Head section manually adjusts up to a 45  $^\circ$  positive inclination
- Solid high-quality fixed table constructed to ensure maximum stability
- Paper roll holder (optional equipment)





Chattanooga

Optional paper roll holder shown

# ORDERING INFORMATION

Part Number	Description	
Colombia Fixed Tables		
3595	Colombia 2 Section Fixed	

Head Angle Adjustment:	0-45°
Maximum Weight Capacity:	150 kg (300 lbs)
Weight:	31 kg (68 lbs)
Dimensions*:	189 x 64 cm
Shipping Dimensions*:	190 x 65 x 15 cm
Capacity:	150 kg (300 lbs)
Paper Roll Holder for use wit 60 cm	h paper of a maximum width of
* Dimensions are listed as L	x W x H
JPHOLSTERY COLO	



# ACCESSORIES





A Paper Roll Holder - Holds paper rolls up to 60 cm wide

**B** Traction Supports - Mechanical traction supports

**C** Stabilization Belt - Available in black, this stabilization belt attaches to side brackets (available on most models)

D Kaltenborn Wedge - For use by professionals trained in manual mobilization techniques. E1 & E2 Wedge - Wedges and Bolsters are used to reinforce the correct positioning of the patient during treatment.

F1, F2 & F3 Bolster

Part Number	Description	
Accessories		
3710	(A) Paper Roll Holder	
3711-xx	(B) Traction Supports	
3712	(C) Stabilization Belt	
3713	(D) Kaltenborn Wedge	
3714-xx	(E1) Wedge	
3715-xx	(E2) Wedge	
3716-xx	(F1) Bolster	
3717-xx	(F2) Bolster	
3718-xx	(F3) Bolster	

#### UPHOLSTERY COLOR OPTIONS

Ecru-Crème	Beige	Blue
(x = 00)	(x = 01)	(x = 02)
Navy Blue	Terra Cotta	Chocolate
(x = 03)	(x = 04)	(x = 05)
Gray	Graphite Gray	Black
(x = 06)	(x = 07)	(x = 08)

NOTICE: Color charts are produced within the limitations of lithographic color printing and are intended as a general guide only.

For ordering purposes, please use model number, hyphen, upholstery color number as indicated in the chart above. Example: Bolster in Terra Cotta = 3717-04

# **REGION™ TREATMENT TABLES**





#### **Robust Mechanical Integrity**

- Steel "X" frame architecture sustains platform stability during treatments, as well as, during patient transition to and from the platform
- Scissor mechanism provides a smooth vertical lift and maximum lifting capacity rated to 204 kg
- Electric elevating high/low mechanism easily accessible from the entire perimeter of the treatment platform with six pedals
- Gas-assisted elevation on select cushion sections
- Integrated retractable casters allow for easy movement of the table

#### **Sophisticated Design**

- · Modern style projects a new, innovative image in the clinic
- Inspirational color choices enhance contemporary trend with lasting style
- Optimum ergonomics no handles or knobs to obstruct the working therapist and cushions specifically designed with patient comfort in mind
- · Open clearance on the frame bottom allow access for patient lifts and warming lights

#### Integral Skin Foam (i-Skin) Patient Surface

- Revolutionary design-specific polyurethane material that is density consistent and latex-free
- Unique patient positioning system with slight contouring of the cushions to give patients a greater sense of security
- Density-specific to be unbelievably comfortable for the patient, yet still firm enough for manual techniques
- 9x more durable than comparable vinyl upholstery material
- Easy to clean and maintain pristine appearance





# **REGION™ 7**

# Chattanooga



#### **FEATURES**

- 7 section treatment platform
- Electric high/low from 46 to 94 cm controlled by foot pedals accessible from all sides of the table
- Independent positioning of the pivoting head and arm sections
- · Fold away side panels allow easy access to cervical and shoulder region
- Gas-assist elevates the foot section with the quick-release grab bar.
- $\cdot$  The leg cushion can be raised to any angle desired up to 80 degrees
- ${\scriptstyle \bullet}$  Patient positioning with a hint of cushion contouring within the i-skin foam
- Dual-lever retractable caster system
- Engage the optional motorized postural drain with the push of a button
- · Easily convert to Trendelenberg position with a quick raise of the gas-assisted grab bar

#### TABLE ARTICULATIONS



Head section adjusts positively and negatively for cervical manipulation and massage



Ergonomic shoulder wing and armrest adjustment for optimal spine positioning



Motorized postural drain for ease of use during lumbar flexion



Contoured patient surface for comfort in lying position



Trendelenburg position



Segmented support system allows positioning from lying to reclining to sitting

#### **ORDERING INFORMATION**

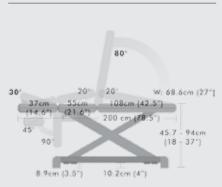
Part Number	Description
Region 7	
3334-x	Region 7 treatment platform
3335-x	Region 7D treatment platform with postural drainage

#### **TECHNICAL SPECIFICATIONS**

Mains Power:	100-240 V, 50-60 Hz
Standby Consumption:	7 W
Input:	230 V / 1 A / 50 Hz 120 V / 1.7 A / 60 Hz
Weight:	141 kg
Dimensions*:	200 x 69 x 45.7 - 94 cm
Assembled Table Shipping Dimensions*:	221 x 86 x 91 cm
Lifting Capacity:	204 kg
Electrical Safety Class:	Class II, Type B
Safety Tests:	IEC/UL/EN 60601-1, IEC 60601-1-1, IEC 60601-1-2, CAN/USA C22.2 No. 601.1- M90 w/ A2

\* Dimensions are listed as L x W x H

#### TABLE SCHEMATIC



#### **COLOR OPTIONS**

Pacific Blue (x = 101)	Midnight (x = 102)	
Maroon	Terra Cotta	Chocolate
(x = 105)	(x = 106)	(x = 107)

NOTICE: Color charts are produced within the limitations of lithographic color printing and are intended as a general guide only.

For ordering purposes, please use model number, hyphen, upholstery color number as indicated in the chart above. Example: Region 7D in pacific blue = REF 3335-101

Part Number	Description
Region 3	
3330 - x	Region 3 treatment platform
3331 - x	Region 3D treatment platform with postural drainage

#### **COLOR OPTIONS**

Pacific Blue (x = 101)	Midnight (x = 102)	
Maroon	Terra Cotta	Chocolate
(x = 105)	(x = 106)	(x = 107)


NOTICE: Color charts are produced within the limitations of lithographic color printing and are intended as a general guide only.

For ordering purposes, please use model number, hyphen, upholstery color number as indicated in the chart above. Example: Region 7D in pacific blue = REF 3335-101

#### **TECHNICAL SPECIFICATIONS**

Mains Power:	100-240 V, 50-60 Hz
Standby Consumption:	7 W
Input:	230 V / 1 A / 50 Hz 120 V / 1.7 A / 60 Hz
Weight:	165 kg (3330) 170 kg (3331)
Dimensions*:	200 x 71 x 45.7 - 94 cm
Assembled Table Shipping Dimensions*:	221 x 86 x 91 cm
Lifting Capacity:	204 kg
Electrical Safety Class:	Class II, Type B
Safety Tests:	IEC/UL/EN 60601-1 IEC 60601-1-1 IEC 60601-1-2 CAN/USA C22.2 No. 601.1-M90 W/ A2

#### **TABLE SCHEMATIC**



### **REGION™ 3**

Chattanooga



#### **FEATURES**

- 3 section treatment platform
- Electric high/low from 46 to 94 cm controlled by foot pedals accessible from all sides of the table
- Gas-assisted head section pivots up and down independent of the chest section
- · Gas-assist elevates the foot section with the quick-release grab bar
- The leg cushion can be raised to any angle desired up to 80 degrees
- · Patient positioning with a hint of cushion contouring within the i-skin foam
- Dual-lever retractable caster system
- Engage the optional, motorised postural drain feature with the push of a button
- · Easily convert to Trendelenberg position with a quick raise of the gas-assisted grab bar

#### **TABLE ARTICULATIONS**



Head section adjusts positively and negatively for cervical manipulation and massage



Trendelenburg position



Segmented support system allows positioning from lying to reclining to sitting



Contoured patient surface for comfort in lying position







Motorized postural drain for ease of use during lumbar flexion

### **REGION<sup>™</sup> 2**



#### FEATURES

- 2 section treatment platform
- Electric high/low from 46 to 94 cm controlled by foot pedals accessible from all sides of the table
- i-Skin cushions Integral Skin Foam patient surface
- Patients can be oriented toward either end of the table with dual face holes to manage the confines of a small clinic room
- Gas-assist elevates one section of the table with the quick-release grab bar. The cushion can be raised to any angle desired up to 80 degrees
- Dual-lever retractable caster system
- Unique cushion break in the center eliminates the need for wedges or pillows in seated position

#### TABLE ARTICULATIONS



Contoured patient surface for comfort in lying position



2-section support system allows positioning from lying to reclining to sitting





# Chattanooga ORDERING INFORMATION

Part Number	Description
Region 2	
3326 - x	Region 2i treatment platform with i-skin foam patient surface

#### **COLOR OPTIONS**

Pacific Blue (x = 101)	Midnight (x = 102)	
Maroon	Terra Cotta	Chocolate
(x = 105)	(x = 106)	(x = 107)

NOTICE: Color charts are produced within the limitations of lithographic color printing and are intended as a general guide only.

For ordering purposes, please use model number, hyphen, upholstery color number as indicated in the chart above. Example: Region 7D in pacific blue = REF 3335-101

#### **TECHNICAL SPECIFICATIONS**

Mains Power:	100-240 V, 50-60 Hz
Standby Consumption:	7 W
Input:	230 V / 1 A / 50 Hz 120 V / 1.7 A / 60 Hz
Weight:	141 kg
Dimensions*:	200 x 69 x 45.7 - 94cm
Assembled Table Shipping Dimensions*:	221 x 86 x 91 cm
Lifting Capacity:	204 kg
Electrical Safety Class:	Class II, Type B
Safety Tests:	IEC/UL/EN 60601-1, IEC 60601-1-1, IEC 60601-1-2, CAN/USA C22.2 No. 601.1- M90 w/ A2

\* Dimensions are listed as L x W x H

#### TABLE SCHEMATIC

